

T3HWK7516D (Kit)

Access & Power Integration Solution for Honeywell

Altronix T3HWK7516D kit consists of Trove3 enclosure, THW3 Honeywell/Altronix backplane and THWD2 Honeywell/Altronix door backplane with one (1) 24VDC @ 10A and one (1) 12VDC @ 10A power supply/chargers, two (2) 8-output PTC access power controllers and one (1) 8-output PTC power distribution module. Also featured is a rocker switch bracket with two (2) rocker switches.

THW3 backplane also accommodates up to six (6) Honeywell 4200 Series or WIN-PAK Series boards and up to two (2) Honeywell PRO22MX8/PW5K1MX8 boards for up to sixteen (16) doors in a single enclosure. THWD2 accommodates additional one (1) Honeywell PRO22MX8/PW5K1MX8 and up to six (6) Honeywell 4200 Series or WIN-PAK Series.

Trove simplifies board layout and wire management, reduces installation time and labor costs.



Honeywell boards are not included





Key Features

- 24VDC and 12VDC power supply/chargers
- Accommodates up to twelve (12) Honeywell 4200 Series or WIN-PAK Series boards and up to two (2) Honeywell PRO22MX8/ PW5K1MX8 boards
- Convenient knockout configuration:
 - One (1) single knockout 2.415" (2" Conduit).
 - One (1) double knockout
 1.948" (1.5" Conduit) / 1.701" (1.25" Conduit)
 - Sixteen (16) double knockouts 1.362" (1" Conduit) / 1.115" (3/4" Conduit)
- Supervision
 - AC Fail
 - Battery Fail and Battery Presence

- 16 AWG galvanized steel backplane simplifies board layout and wire management
- Enclosure accommodates up to four (4) 12VDC/12AH batteries
- Agency Listings:
 - All Altronix components of this Trove kit are UL Listed sub-assemblies. Please refer to the Sub-Assembly Installation Guides for further information
 - UL: UL294 Access Control System
 - cUL: CAN/ULC s319-05 Electronic Access Control Systems
 - CE European Conformity
- Lifetime Warranty*

^{*}Altronix Power Supply/Chargers and Sub-Assemblies only



T3HWK7516D (Kit)

Access & Power Integration Solution for Honeywell



Specifications —

Power Supply 1 (AL1024ULXB2):

Input

Voltage 115VAC 60Hz, 4.2A max.

Fusing 5A/250V

Output

Voltage 24VDC

Current 10A continuos supply current

Other Overvoltage protection. Filtered and regulated

Power Supply 2 (AL1012ULXB):

Input

Voltage 115VAC 60Hz, 2.6A max.

Fusing 5A/250V

Output

Voltage 12VDC

Current 10A continuos supply current

Other Overvoltage protection. Filtered and regulated

Both Power Supplies:

Back-up Battery (not included)

Capacity 12AH/12VDC (2 within enclosure)

40AH/65AH (requires separate enclosure)

Type Sealed lead acid or gel type
Failover Upon AC loss, instantaneous

Supervision

AC Failure Form "C" contacts
Battery Form "C" contacts

Indicators (LED)

Input 115VAC is present

DC Output Powered

Battery Discharged or not connected

Power Distribution Module (PD8ULCB):

Input

Voltage 12VDC from AL1012ULXB

Outputs

Voltage 12VDC

Eight (8) PTC protected outputs. 2.0A per output max.

Output PTCs 2.5A

Indicators (LED)

Green LED DC Output

Two (2) Access Power Controllers (ACM8CB):

Input

Voltage 24VDC from AL1024ULXB2

Input Fuse 10A/250V

Outputs

Voltage 24VDC

Eight (8) independently controlled PTC outputs: a) Fail-Safe and/or Fail-Secure power outputs Form "C" Relays rated 28VAC or VDC @ 2.5A

b) Auxiliary power outputs (unswitched)

c) Any combination of the above

Output PTCs 2.5A

Indicators (LED)

Red LEDs Outputs are triggered (relays energized)

Green LED FACP disconnect is triggered

T3HWK7516D Kit:

Agency Listings

All components of this Trove kit are UL Listed sub-assemblies Please refer to the corresponding Sub-Assembly Installation Guides

for further information

CE European Conformity

Physical and Environmental Dimensions (H x W x D)

Enclosure:

36.12" x 30.125" x 7.06" (917.5mm x 768.1mm x 179.3mm)

Shipping:

40.75" x 35.25" x 12" (1035.1mm x 895.4mm x 304.8mm)

Weight (approx.)

Product: 85 lb. (38.6 kg) Shipping: 92 lb. (41.73 kg)

Temperature

Operating: 0°C to 49°C (32°F to 120°F)
Storage: - 20°C to 70°C (- 4°F to 158°F)

Relative Humidity 85% +/- 5% BTU/Hr. (approx.): 177 BTU/Hr.



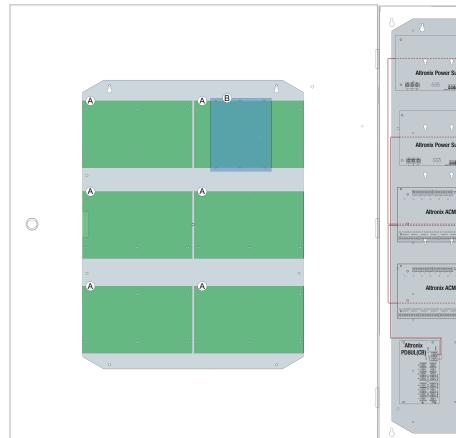
Access & Power Integration Solution for Honeywell

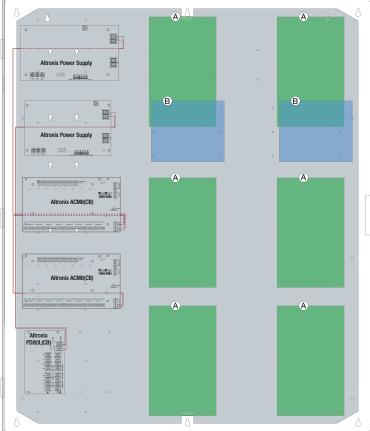


Access Controller Position Chart for the Following Models:

Honeywell Win-Pak/ProWatch	Pem Mounting
PRO42IC, PRO42R2, PRO42IN, PRO42OUT, PW7K1IC, PW7K1R2, PW7K1IN, PW7K1OUT	A
PRO22MX8	B

THWD2 Door Backplane (Order Separately)







T3HWK7516D (Kit) -

Access & Power Integration Solution for Honeywell



Accessories (order separately)



WM5, WM25, WM100 - Magnetic Cable Tie Mounts

Altronix WM5, WM25, and WM100 are packs of 5, 25 or 100 magnetic cable tie mounts respectively. They accommodate standard zip ties or velcro straps.

These are ideal for wire management in our Trove series.



MM4, MM8, MM12, MM24 - Magnetic Mounting Solution

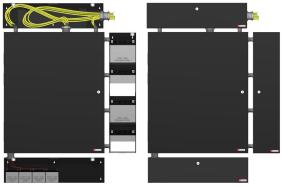
Altronix mounting magnets accommodate screws and nylon standoffs to allow for mounting various boards/ accessories in any metal enclosure or backplane.



BR1 - Sub-Assembly Mounting Bracket

Altronix BR1 mounting bracket is compatible with Altronix Maximal and Trove enclosures. It allows to mount one (1) PD4UL(CB), PD8UL(CB), ACM4(CB), MOM5, VR6, PDS8, NetWay5B or LINQ8PD(CB) sub-assembly on the enclosure's inside wall, saving valuable space.

BR1



Typical battery/wiring setup with Trove3 Enclosure (not included).

TROVE3BWC / TROVE3SWC - Battery/Wire Trough Enclosure

Altronix Trove3BWC and Trove3SWC are dual-purpose enclosures that can be used as wiring troughs or battery cabinets when mounted above or below (Trove3BWC) or on either side (Trove3SWC) of the Trove integrated power and access solution. The knockouts on the Trove3BWC and Trove3SWC have been strategically placed to line up with the Trove3 allowing for easy conduit connections between cabinets. Trove3BWC and Trove3SWC include cam locks and 2 tamper switches each to ensure access to wiring and batteries is secure.



T3HWK7516D (Kit)

Access & Power Integration Solution for Honeywell



Dimensions and Drawing -

Dimensions (H x W x D approximate)

36.12" x 30.12" x 7.06" (917.5mm x 768.1mm x 179.3mm)

