# Sarix® TI Series Thermal IP Cameras

## IP AND ANALOG THERMAL CAMERA WITH INTEGRATED FIXED ENCLOSURE

## **Product Features**

- · Uncooled, Sun-Safe, Amorphous Silicon Microbolometer
- Long Wave Infrared (LWIR)
- IP and Analog Capability
- 640 x 480, 384 x 288, or 240 x 184 Resolution Options
- 17 μm Pixel Size (640 x 480 model)
- 25 μm Pixel Size (384 x 288 and 240 x 184 models)
- Sensitivity Below NETD <50 mK at f/1.0</li>
- 24 VAC/24 VDC
- H.264 and MJPEG Compression
- Ability to Control and Monitor Video Over IPv4 and IPv6 Networks
- Built-in Analytics
- Multiple Lens Options
- Designed for Maximum Environmental Protection
- · Compact, Lightweight Aluminum Construction

#### **Camera**

The Sarix® TI Series Fixed Thermal IP Camera is an advanced thermal imaging system designed for easy integration into any new or existing video security application. The system is designed to provide detection, recognition, and identification of people and vehicles in any lighting condition, including complete darkness. Every Sarix TI Series features IP or analog outputs in the same package and an integrated environmentally protected IP66 rated enclosure. Additionally, when used in an IP system, the Sarix TI Series features a full suite of designed-for-thermal analytics.

At the core of the **Sarix TI Series** is an uncooled sun-safe microbolometer, long-wavelength infrared (LWIR) camera that delivers up to 640 x 480 thermal video. These cameras feature an amorphous silicon detector, which has lower fixed pattern noise and a more uniform response than vanadium oxide detectors, while still maintaining high resolution and sensitivity when exposed directly to the sun during normal daylight hours.

The **Sarix TI Series** provides outstanding sensitivity below 50 mK at f/1.0. It is capable of multiple display formats, including white hot, black hot, and color signatures. The **Sarix TI Series** is available with multiple lens configurations for effective deployment in a wide range of applications.



- Meets NEMA Type 4X and IP66 Standards
- · Complete with Sun Shroud and Heater/Defroster
- · Adaptive Motion Detection
- ONVIF v1.02 Conformant

The **Sarix TI Series** is available in 640 x 480, 384 x 288, or 240 x 184 resolution options. The fixed camera has an input voltage of 24 VAC or 24 VDC.

In IP installations, the **Sarix TI Series** can support two simultaneous video streams. The two streams can be compressed in MJPEG and H.264 formats across several resolution configurations. The streams can be configured to a variety of frame rates, bit rates, and group of pictures (GOP) structures for additional bandwidth administration. When used in analog installations, the **Sarix TI Series** supports analog video output.

The powder-coated aluminum enclosure makes the **Sarix TI Series** ideal for either indoor or outdoor applications. The system has a sustained operating temperature range of  $-40^{\circ}$  to  $50^{\circ}$ C ( $-40^{\circ}$  to  $122^{\circ}$ F). A built-in heater/defroster and sun shroud are standard features on the **Sarix TI Series**.

## **Built-in Analytics**

**Pelco™ Analytics** enhance the flexibility and performance of the **Sarix TI Series** when used in an IP video system. Pelco Analytics are easy to configure for alarm notification when used with Endura® or a third-party system that supports alarms using Pelco's API.

#### **Web Interface**

The **Sarix TI Series** uses a standard Web browser for powerful remote setup and administration.





### **PELCO ANALYTICS**

The Sarix TI Series includes five user-configurable behaviors. The camera is capable of running up to three behaviors simultaneously.

**Note:** For each behavior, you can create several custom profiles that contain different camera settings. With these profiles, you can set up different scenarios for the behavior, which will automatically detect and trigger alarms when specific activity is detected.

Pelco Analytics are configured and enabled using a standard Web browser, and Pelco behavior alarms are compatible with Endura or a third-party system that supports Pelco's API system. Multiple Pelco analytics can be scheduled to work during a certain time or condition. For example, during the day, a camera can be configured with Object Counting to count the number of people that enter a lobby door. At night, the operator can change the profile to Camera Sabotage to trigger an alarm if a camera is moved or obstructed. Each suite includes the following behaviors:

- Adaptive Motion Detection: Detects and tracks objects that enter a scene and then triggers an alarm when the objects enter a user-defined zone or cross a trip wire. This behavior is primarily used in outdoor environments with light traffic to reduce the number of false alarms caused by environmental changes.
- Camera Sabotage: Detects contrast changes in the field of view. An alarm is triggered if the lens is obstructed with spray paint, a cloth, or covered with a lens cap. Any unauthorized repositioning of the camera also triggers an alarm.
- Loitering Detection: Identifies when people or vehicles remain in a
  defined zone longer than the user-defined time allows. This behavior is
  effective in real-time notification of suspicious behavior around ATMs,
  stairwells, and school grounds.
- Object Counting: Counts the number of objects that enter a defined zone or cross a trip wire. This behavior might be used to count the number of people at a store entrance/exit or inside a store where the traffic is light. This behavior is based on tracking and does not count people in a crowded setting.
- Stopped Vehicle: Detects vehicles stopped near a sensitive area longer than the user-defined time allows. This behavior is ideal for airport curbside drop-offs, parking enforcement, suspicious parking, traffic lane breakdowns, and vehicles waiting at gates.

#### **THERMAL CAMERA/OPTICS**

Detector Uncooled, sun-safe, amorphous silicon

microbolometer

Array Format 640 x 480, 384 x 288, or 240 x 184

Pixel Size

640 x 480 17 μm 384 x 288, 240 x 184 25 μm

Effective Resolution 307,200 (640 x 480); 110,592 (384 x 288);

19,200 (240 x 184)

Spectral Response 7.5 to 13.5 µm, LWIR

Normalization Source Internal shutter (offset only), 0.3 second video

freeze during shutter

Temporal NETD 50 mK at f/1.0

Front Window Germanium with Diamond-Like Coating (DLC)

with resistance to abrasion, salts, acids,

alkalis, and oil

Display Formats White hot, black hot, and rainbow

#### **LENS**

640 x 480 Resolution				
Lens (mm)	F-Number (f)	Field of View (H/V/D)	Near Focus Distance	
14.25	1.2	44° x 33° x 54°	2.3 m (7.5 ft)	
35	1.4	18° x 13° x 22°	13.0 m (42.6 ft)	
50	1.2	12° x 9° x 15°	22.0 m (72.2 ft)	
100	1.6	6° x 5° x 8°	92.0 m (301.8 ft)	
384 x 288 Resolution				
14.25	1.2	39° x 29° x 48°	1.6 m (5.2 ft)	
35	1.4	16° x 12° x 19°	8.8 m (28.8 ft)	
50	1.7	11° x 8° x 14°	15.0 m (49.2 ft)	
100	1.6	6° x 4° x 7°	63.0 m (206.6 ft)	
240 x 184 Resolution				
6.30	1.2	55° x 41° x 68°	0.3 m (0.9 ft)	

### **VIDEO**

IP/NETWORK

Video Encoding H.264 High, Main, or Base profiles; MJPEG,

and JPEG

Video Streams Up to 2 simultaneous streams; the second

stream is variable based on the setup of the

primary stream

Frame Rate Up to 30, 25, 24, 15, 12.5, 12, 10, 8, 7.5, 6, 5,

4, 3, 2.5, 2, 1 (dependent upon stream

configuration)

Available Resolutions

Resolution		JP	EG H.264 High Profile		•	
Width	Height	Aspect Ratio	Maximum IPS*	Recommended Bit Rate (Mbps)	Maximum IPS*	Recommended Bit Rate (Mbps)
	640 x 480 Resolution					
640	480	4:3	30	4.79	30	1.41
320	240	4:3	30	1.17	30	0.49
	384 x 288 Resolution					
384	288	4:3	30	1.71	30	0.63
320	240	4:3	30	1.17	30	0.49
320	176	16:9	30	0.88	30	0.34
	240 x 184 Resolution					
240	184	4:3	30	0.68	30	0.29
160	120	4:3	30	0.29	30	0.10

<sup>\*</sup>Models with a "-X" suffix part number have a maximum images per second (ips) of 25. Models with a "-X1" suffix part number have a maximum ips of 8.3.

Supported Protocols TCP/IP, UDP/IP (Unicast, Multicast IGMP),

UPnP, DNS, DHCP, RTP, RTSP, NTP, IPv4, IPv6 $^{\dagger}$ , SNMP, QoS, HTTP, HTTPS, LDAP (client), SSH,

SSL, SMTP, FTP, and 802.1x (EAP)

Users

Unicast Up to 20 simultaneous users depending on resolution settings (2 guaranteed streams)

Multicast Unlimited users H.264

Security Access Password protected

Software Interface Web browser view and setup

Pelco System Integration Endura 2.0 (or later) Digital Sentry® 7.3

(or later)

Open API Pelco API or ONVIF v1.02

**ANALOG** 

Video Port 75 ohms, unbalanced

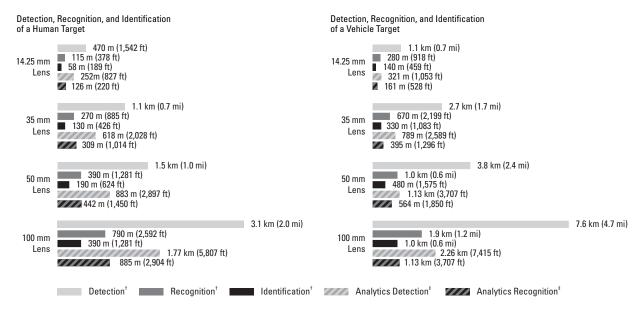
Video Modes NTSC or PAL Video Level 1 Vp-p

† Supports mixed IPv4 and IPv6 environments, but not IPv6-only

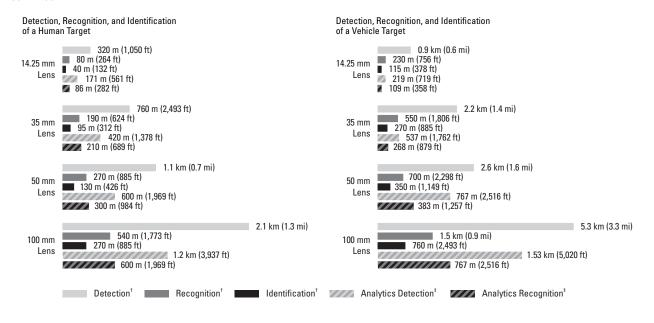
deployments.

#### **RANGE PERFORMANCE\***

#### 640 x 480




#### 384 x 288



## **RANGE PERFORMANCE (CONTINUED)\***

#### 240 x 184



<sup>\*</sup>Range performance can vary based on camera setup, user experience, environmental conditions, and display type used. Calculations are based on 2°C (36°F) difference, 50 percent probability of target detection, and 0.85/km atmospheric attenuation factor.

<sup>\*</sup>User-configured analytics will trigger an alarm at the full analytics detection range; however, analytics will only classify objects at the analytics recognition range. Because a vehicle is larger than a human, the vehicle analytics detection and recognition ranges can be larger than the human ranges as described below:

Range	Human Analytics	Vehicle Analytics		
Detection	1.8 m/6 pixels	2.3 m/6 pixels		
Recognition	1.8 m/12 pixels	2.3 m/12 pixels		

## **ELECTRICAL**

LLLGINICAL			
Port	RJ-45 connector for 100Base-TX, auto MDI/MDI-X		
Cabling Type	Cat5 or better for 100Base-TX		
Power Input	24 VAC or 24 VDC		
Input Voltage Range	+15%, -20%		
Power Consumption	Lens (mm)	Power	
24 VAC	6.30, 14.25, 35, 50 100	1.51 A, 39.90 VA (35 W) 3.26 A, 86.10 VA (85 W)	
24 VDC	6.30, 14.25, 35, 50 100	1.26 A (35 W) 3.21 A (85 W)	
Current Consumption	<750 mA nominal; <1.2 A maximum		
Local Storage	Micro SD		
Alarm Input	N.O. switch, N.C. switch, or 1 kohm; supervised		
larm Output 0 to 32 VDC maximum, 100 mA maximur		m, 100 mA maximum	
Audio	Bidirectional, half duplex; line level/external microphone input; 600 Ohm differential; 1 Vp-p maximum signal level		
Compression	G.711 PCM 64 kbps		

### **MECHANICAL**

Latching	2 captive Torx™ screws
Cable Entry	2 adjustable 0.5-inch NPT liquid-tight glands

#### **GENERAL**

Construction	Aluminum	
Finish	Gray polyester po	wder coat
Environment	Indoor/outdoor	
Operating Temperature	−40° to 50°C (−40	0° to 122°F)
Storage Temperature	–40° to 60°C (–40	0° to 140°F)
Weight	Unit	Shipping
6.30 mm	3.1 kg (6.9 lb)	4 kg (9 lb)
14.25 mm	3.1 kg (6.9 lb)	4 kg (9 lb)
35 mm	3.2 kg (7.2 lb)	4 kg (9 lb)
50 mm	3.3 kg (7.3 lb)	4 kg (9 lb)
100 mm	3.4 kg (7.5 lb)	4 kg (9 lb)

<sup>&</sup>lt;sup>1</sup>The number of pixels on target are assumed to be 1.5 pixels for detection, 6 pixels for recognition, and 12 pixels for identification; the size of a human target is assumed to be 1.8 m (5.9 ft) vertical and 0.5 m (1.6 ft) horizontal; the size of a vehicle target is assumed to be 2.3 m (7.6 ft) vertical and 2.3 m (7.6 ft) horizontal.

### **MODELS\***

	F	Resolution			
Lens	Format	640 x 480	384 x 288	240 x 184	
6.30 mm	NTSC	_		TI206	
0.30 111111	PAL	_	_	TI206-X	
	NTSC	TI614	TI314	_	
14.25 mm	PAL	TI614-X	TI314-X	_	
	PAL, 8.3 ips	TI614-X1	TI314-X1	_	
	NTSC	TI635	TI335	_	
35 mm	PAL	TI635-X	TI335-X	_	
	PAL, 8.3 ips	TI635-X1	TI335-X1	_	
	NTSC	TI650	TI350	_	
50 mm	PAL	TI650-X	TI350-X	_	
	PAL, 8.3 ips	TI650-X1	TI350-X1	_	
	NTSC	TI6100	TI3100	_	
100 mm	PAL	TI6100-X	TI3100-X		
	PAL, 8.3 ips	TI6100-X1	TI3100-X1	_	

<sup>\*</sup>Some models may be subject to US government export control regulations.

### **RECOMMENDED MOUNTS**

## Ceiling/Pedestal

EM1009U, EM1015U Medium duty ceiling/pedestal mount

Wall

EM1450 Light duty wall mount EM1900U Medium duty wall mount

Pipe/Pole

WCS4-20

EM1109 Medium duty pedestal mount for horizontal or

vertical pipe/pole applications

EM2000 Medium duty mount for vertical applications

## **RECOMMENDED POWER SUPPLIES**

WCS1-4 Outdoor camera power supply,

100/120/240 VAC input; one 24/26/28 VAC output; total current capacity of 4 A (100 VA)

Outdoor multiple camera power supply,

120/240 VAC input; four fused 24/28 VAC

outputs; total current capacity of 20A(480VA)

#### **OPTIONAL ACCESSORIES**

SECURE-SLA License Enables Information Assurance compliant

mode of operation

#### **CERTIFICATIONS/RATINGS/PATENTS**

- CE, Class A
- FCC, Class A
- UL Listed
- C-Tick
- Meets NEMA Type 4X and IP66 standards
- Shock and Vibration, Meets NEMA TS 2; IEC613736-8, -9, -10
- Cisco® Medianet (MSP) compatible
- ONVIF 1.02

